




. PURPURA-PONTONIERE
Evaluation of Instruction Program Report
 201: COM SCI 33 DIS 1C: COMPUTER ORGANIZATN
 No. of responses = 10
 Enrollment = 34
 Response Rate = 29.41%

1. Background Information:


1.1) Year in School:




1.2) UCLA GPA:



1.3) Expected Grade:

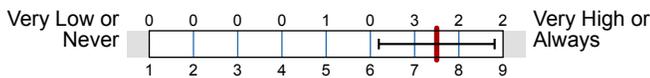


1.4) What requirements does this course fulfill?



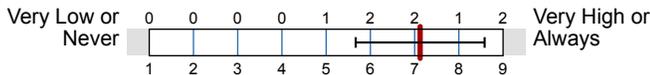
2. To What Extent Do You Feel That:

2.1) Teaching Assistant Knowledge - The T.A. was knowledgeable about the material.



n=8
av.=7.5
md=7.5
dev.=1.31
ab.=2

2.2) Teaching Assistant Concern - The T.A. was concerned about student learning.



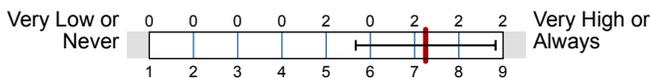
n=8
av.=7.13
md=7
dev.=1.46
ab.=2

2.3) Organization - Section presentations were well prepared and organized.



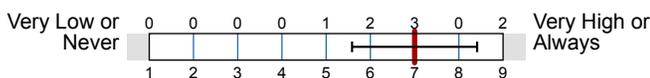
n=8
av.=7.25
md=7
dev.=1.39
ab.=2

2.4) Scope - The teaching assistant expanded on course ideas.



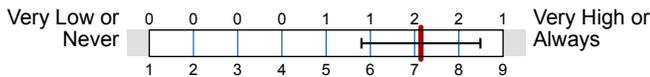
n=8
av.=7.25
md=7.5
dev.=1.58
ab.=2

2.5) Interaction - Students felt welcome in seeking help in or outside of the class.



n=8
av.=7
md=7
dev.=1.41
ab.=2

2.6) Communication Skills - The teaching assistant had good communication skills.



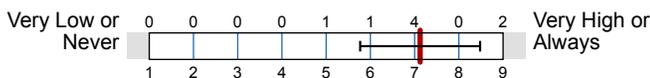
n=7
av.=7.14
md=7
dev.=1.35
ab.=3

2.7) Value - The overall value of the sections justified your time and effort.



n=7
av.=7.57
md=8
dev.=1.4
ab.=3

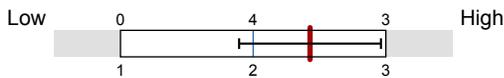
2.8) Overall - What is your overall rating of the teaching assistant?



n=8
av.=7.13
md=7
dev.=1.36
ab.=2

3. Your View of Section Characteristics:

3.1) Difficulty (relative to other courses)



n=7
av.=2.43
md=2
dev.=0.53
ab.=3

3.2)	Workload/pace was		n=7 av.=2.14 md=2 dev.=0.38 ab.=3
3.3)	Integration of section with course was		n=8 av.=2.5 md=2.5 dev.=0.53 ab.=2
3.4)	Texts, required readings		n=6 av.=2.17 md=2 dev.=0.41 ab.=4
3.5)	Homework assignments		n=7 av.=2.29 md=2 dev.=0.49 ab.=3
3.6)	Graded materials, examinations		n=7 av.=2 md=2 dev.=0.58 ab.=3
3.7)	Lecture presentations		n=8 av.=2.25 md=2 dev.=0.71 ab.=2
3.8)	Class discussions		n=8 av.=2.38 md=2 dev.=0.52 ab.=2

4. Comments:

- 4.1) Please identify what you perceive to be the real strengths and weaknesses of this teaching assistant and course.
- Discussions were very useful and interactive. Small things like kahoots made our discussions enjoyable and helped us review the material at the same time.
 - N/A
 - This TA helped clear up confusing lectures decently.
 - Very good TA. One of 3 TAs. Best group of TAs I've ever had at UCLA. 10/10. Recorded discussion sections were very helpful in completing labs
 - Very knowledgeable

Profile

Subunit: COM SCI
 Name of the instructor: . PURPURA-PONTONIERE
 Name of the course: 201: COM SCI 33 DIS 1C: COMPUTER ORGANIZATN
 (Name of the survey)

Values used in the profile line: Mean

2. To What Extent Do You Feel That:

2.1) Teaching Assistant Knowledge - The T.A. was knowledgeable about the material.	Very Low or Never									Very High or Always	n=8	av.=7.50
2.2) Teaching Assistant Concern - The T.A. was concerned about student learning.	Very Low or Never									Very High or Always	n=8	av.=7.13
2.3) Organization - Section presentations were well prepared and organized.	Very Low or Never									Very High or Always	n=8	av.=7.25
2.4) Scope - The teaching assistant expanded on course ideas.	Very Low or Never									Very High or Always	n=8	av.=7.25
2.5) Interaction - Students felt welcome in seeking help in or outside of the class.	Very Low or Never									Very High or Always	n=8	av.=7.00
2.6) Communication Skills - The teaching assistant had good communication skills.	Very Low or Never									Very High or Always	n=7	av.=7.14
2.7) Value - The overall value of the sections justified your time and effort.	Very Low or Never									Very High or Always	n=7	av.=7.57
2.8) Overall - What is your overall rating of the teaching assistant?	Very Low or Never									Very High or Always	n=8	av.=7.13

3. Your View of Section Characteristics:

3.1) Difficulty (relative to other courses)	Low									High	n=7	av.=2.43
3.2) Workload/pace was	Too Slow									Too Much	n=7	av.=2.14
3.3) Integration of section with course was	Poor									Excellent	n=8	av.=2.50
3.4) Texts, required readings	Poor									Excellent	n=6	av.=2.17
3.5) Homework assignments	Poor									Excellent	n=7	av.=2.29
3.6) Graded materials, examinations	Poor									Excellent	n=7	av.=2.00
3.7) Lecture presentations	Poor									Excellent	n=8	av.=2.25
3.8) Class discussions	Poor									Excellent	n=8	av.=2.38